

CRUSADER GAME NOTES Valparaiso at Loyola

Valparaiso at Loyola Saturday, January 23, 2010 - 3 p.m.

> Men's Baskethall Contact: Aaron Leavitt Aaron.Leavitt@valpo.edu 219.464.6953 (phone) * 219.464.5762 (fax) 1009 Union Street * Valparaiso, IN * 46383 www.valpoathletics.com

2009-2010 CRUSADER SCHEDULE

DATE	OPPONENT	TIME	RESULT
Nov. 1	Indianapolis!	4 p.m.	L 88-83
Nov. 13	at Ball State	6 p.m.	L 88-78
Nov. 15	at #6/4 North Carolina	3 p.m.	L 88-77
Nov. 19	IU-South Bend	7:05 p.m.	W 78-56
Nov. 22	at #2/2 Michigan State #	11 a.m.	L 90-60
Nov. 27	at Georgia Southern #	6:30 p.m.	W 97-89
Nov. 28	vs. Troy #	2 p.m.	L 80-64
Nov. 29	vs. Arkansas-Fort Smith #	noon	W 86-74
Dec. 5	at #23/20 Butler *	6 p.m.	L 84-67
Dec. 9	at #5/5 Purdue	6 p.m.	L 86-62
Dec. 12	Toledo	2 p.m.	W 81-49
Dec. 19	Concordia (Wis.)	7:05 p.m.	W 83-57
Dec. 22	at IPFW	6 p.m.	L 75-72
Dec. 27	at Akron	1 p.m.	L 77-57
Dec. 31	Milwaukee *	7:05 p.m.	W 55-54
Jan. 2	Green Bay *	7:05 p.m.	L 64-58
Jan. 8	at Detroit *	6 p.m.	L 77-67
Jan. 10	at Wright State *	3 p.m.	L 59-57
Jan. 14	Youngstown State *	7:05 p.m.	W 70-66
Jan. 16	Cleveland State *	1 p.m.	W 78-71
Jan. 21	at UIC *	7 p.m.	W 64-58
Jan. 23	at Loyola *	3 p.m.	
Jan. 29	at Milwaukee *	7 p.m.	
Jan. 31	at Green Bay *	1 p.m.	
Feb. 4	Wright State *	7:05 p.m.	
Feb. 6	Detroit *	1 p.m.	
Feb. 8	UIC *	7:05 p.m.	
Feb. 11	at Cleveland State *	6 p.m.	
Feb. 13	at Youngstown State *	6:05 p.m.	
Feb. 17	Loyola *	7:05 p.m.	
Feb. 20	at TBA (BracketBusters)	TBA	
Feb. 26	Butler *	8 p.m.	
Mar. 2-9	at Horizon League Championsh	ips	

All times Central.

Home games in bold and played at Athletics-Recreation Center. ! - indicates exhibition game

- at Legends Classic (Campus sites/Statesboro, Ga.)
* - indicates Horizon League game

2009-2010 CRUSADER ROSTER

#	Name	Pos.	Ht.	Wt.	Yr.	Hometown/High School [Prev. School]
1	Michael Rogers	G	6'6"	215	Jr.	Kingston, Jamaica/Redemption [NY] Christian
3	Hrvoje Vucic	C	7'1"	220	Fr.	Split, Croatia/Faust Vrancic
4	Cory Johnson	F	6'7"	225	R-Jr.	Duluth, Minn./Duluth East (Iowa State)
5	Cameron Witt	F	6'9"	215	So.	Launceston, Tasmania, Australia/Launceston
10	Brandon McPherson	G	6'1"	210	R-Sr.	Indianapolis, Ind./Lawrence North
11	Nick Shelton	G	5'11"	150	So.	Frankenmuth, Mich./Frankenmuth
14	Howard Little	G	6'3"	205	Jr.	Chicago, Ill./Stoneridge [Calif.] School
15	Erik Buggs	G	5'10"	155	So.	Memphis, Tenn./Mitchell
20	Tommy Kurth	G	6'1"	175	Fr.	Osceola, Ind./Penn
23	Matt Kenney	G	6'3"	205	Fr.	Mooresville, Ind./Mooresville
32	Brandon Wood	G	6'2"	190	R-So.	Kokomo, Ind./Kokomo (Highland C.C./Southern III.)
33	Chris Halvorsen	F	6'8"	190	Fr.	St. Paul, Minn./Henry Sibley
42	Milos Milosevic	F	6'7"	235	So.	Bar, Montenegro/Oakmont [Calif.] H.S. (Yuba College)
45	Ryan Broekhoff	G	6'6"	185	Fr.	Frankston, Victoria, Australia/Australian Institute of Sport
Н	ead Coach: Homer Drew	v (Willian	m Iewell '	66) - 21	st season	at Valpo (611-409 overall: 342-287 at Valpo)

Associate Head Coach: **Bryce Drew** (Valparaiso '98) - 5th season Assistant Coaches: **Luke Gore** (Bethel [Tenn.] '01) - 8th season; **Chris Sparks** (Valparaiso '00) - 3rd season

Student Assistant: **Jake Diebler** (Valparaiso '09) - 1st season Graduate Assistant: **Dan Hartfield** (Green Bay '09) - 1st season **The Matchup:** Valparaiso (9-11, 4-4 Horizon) looks to end the first half of Horizon League play above .500 in the league standings as the Crusaders carry a three-game winning streak into Loyola (12-6, 3-5 Horizon) on Saturday afternoon.

Last Time Out: Valparaiso utilized a stellar effort at the free throw stripe and a solid defensive performance Thursday evening to win on the road in Horizon League action, defeating UIC 64-58 in Chicago, just the Crusaders' second victory all-time on the Flames' home court. Valpo hit just five second-half field goals and went over ten minutes without a basket, but never lost the lead thanks to 10-of-13 shooting from the foul line in that stretch, part of a 20-of-25 effort from the charity stripe in the second half. Brandon Wood led four Crusaders in double figures with 16 points, while Howard Little matched his season high with 14 points off the bench. Valpo outrebounded a Horizon League foe for the first time this year, holding a 41-33 advantage over the Flames thanks to 12 rebounds by Cory Johnson and nine from Ryan Broekhoff.

Series History: Loyola holds a 27-5 advantage in the all-time series over the Crusaders, a series that began in the late '40s. Valpo is just 2-14 all-time at Loyola, with its last win on the road coming on Feb. 3, 1975. But the Crusaders did capture the last meeting between the two schools, a dominating 71-47 win at the ARC on Feb. 13, 2009, Homer Drew's 600th career victory. Little had a game-high 17 points, while Michael Rogers registered a double-double with 12 points and ten rebounds. Valpo hit at a 51.1% clip from the field for the game while holding the Ramblers to just 32.0% shooting.

Following the Crusaders: Saturday's game will be broadcast live throughout Chicagoland on Lakeshore Public Television, with live video also available online through the Horizon League Network and on ESPN360. In addition, as always, the game can be heard live on the Valpo Sports Radio Network (WAKE, 1500 AM, Valparaiso; WEFM, 95.9 FM, Michigan City). Veteran broadcaster Todd Ickow returns for his 19th season on play-by-play for the Crusaders, while Valpo alumnus Andy Viano will handle the color commentary. Links for VSRN audio, video and live statistics can be found at www.valpoathletics.com.

SPORTS MEDIA RELATIONS

Requests to cover home games should be made through Aaron Leavitt, Associate Director of Sports Media Relations, by contacting 219-464-6953. Seating is available courtside at the ARC for working media. Media guides, game notes and statistics from both schools will be available to working media.

During the week, all player and coach interview requests should be directed to Aaron Leavitt. Media planning to attend practice should call ahead to Leavitt to confirm practice time. Game-day interviews prior to the match are not permitted. Coach Drew and requested players, as well as requested visiting personnel, will be available following the game.



CRUSADER GAME NOTES Valparaiso at Loyola

Valparaiso at Loyola Saturday, January 23, 2010 - 3 p.m.

> Men's Basketball Contact: Aaron Leavitt Aaron.Leavitt@valpo.edu 219.464.6953 (phone) * 219.464.5762 (fax) 1009 Union Street * Valparaiso, IN * 46383 www.valpoathletics.com

HORIZON LEAGUE STANDINGS (as of Jan. 22)

0 .,	(40)	or oarn. <u>-</u> 2
TEAM	HL	OVR
Butler	8-0	15-4
Green Bay	6-2	14-6
Detroit	5-3	12-7
Valparaiso	4-4	9-11
Wright State	4-4	11-8
Cleveland State	3-4	7-12
Milwaukee	3-4	11-8
Loyola	3-5	12-6
Youngstown State	2-6	7-10
UIC	1-7	5-13

SCHEDULE

Friday, January 22

*Green Bay at Cleveland State, 6 p.m. *Milwaukee at Youngstown State, 6 p.m.

Saturday, January 23

*Butler at UIC, 1 p.m. *Wright State at Detroit, 1 p.m. *Valparaiso at Loyola, 3 p.m.

Sunday, January 24

*Green Bay at Youngstown State, 1 p.m. *Milwaukee at Cleveland State, 1 p.m.

Wednesday, January 27

North Carolina Central at Youngstown State, 6 p.m.

Thursday, January 28

*Loyola at Detroit, 6 p.m. *UIC at Wright State, 6:30 p.m.

Friday, January 29
*Valparaiso at Milwaukee, 7 p.m.
*Butler at Green Bay, 8 p.m.

How Did We Win?: The Crusaders won Thursday night despite some of its worst shooting numbers in recent history. Valpo connected on just 32.1% of its field goal attempts, the worst since hitting 31.1% against IPFW on Dec. 10, 2008 and the worst effort in a victory since it hit at a 32.1% clip in a 62-53 win over Milwaukee on Feb. 12, 1994. In addition, the Crusaders hit just 19.0% from behind the arc, their second-worst performance from downtown this year (Michigan State) and worst in a win since connecting on just 9.1% from deep against Maryland Eastern Shore on Nov. 23, 2007.

Oh, That's How: Valpo's win came thanks to strong efforts at the free throw line, on defense and in the rebounding column. The Crusaders hit 26-of-34 (76.5%) from the foul line on the night, matching their season high for free throws made, and hit 80% (20-of-25) in the second half. Defensively, Valpo allowed UIC to hit just 39.6% from the field and 28.6% from 3-point range and forced 15 turnovers, holding a 15-8 advantage in points off turnovers. The Crusaders also finished the night with a 41-33 advantage in rebounds, including 19 offensive caroms, their best effort on the offensive glass since the aforementioned Maryland Eastern Shore game.

Connecting From Downtown: Despite Thursday's struggles from downtown, the Crusaders are still easily the Horizon League's best 3-point shooting team in league play thus far. Valpo has connected on 54-139 (38.8%) attempts from behind the arc through seven league games, nearly two percentage points better than second-place Butler and over three percentage points above third-place Green Bay. In fact, Valpo has made the same number of 3-pointers than its opponents in league play (54) despite taking 31 fewer attempts (139-170).

Explosive Scoring Performances: Last weekend saw Brandon McPherson posted a pair of 20+ scoring games in the Crusaders' two victories, continuing a season-long trend of Valpo's top-three scorers putting up big numbers. McPherson (4), Cory Johnson (5) and Brandon Wood (9) have combined for 18 outings of 20 or more points this season, already more 20+ point games than the Crusaders have had in a single season since 2005-2006. That year saw Valpo players combine for 23 performances of 20 or more points, led by 15 such games from Dan Oppland.

HORIZON LEAGUE STATISTICS (as of Jan. 22)

	IAIISIICS (as of Jar	,
1. 2. 3.	CORING Brandon Wood - Valpo Rahmon Fletcher - UWGB Norris Cole - CSU Gordon Hayward - Butler Cory Johnson - Valpo	PPG 18.8 17.2 15.9 15.6 15.4
RI	EBOUNDING	RPG
1.	Andy Polka - Loyola	9.3
2.	Eli Holman - Detroit	8.8
3.	Gordon Hayward - Butler	8.2
4.	Randy Berry - UWGB	7.5
5.	Jeremy Buttell - UIC	6.6
AS	SISTS	APG
1.	Courtney Stanley - Loyola	4.4
2.	Bryquis Perine - UWGB	4.3
3.	Ricky Franklin - UWM	4.0
4.	Woody Payne - Detroit	3.4
	Andy Polka - Loyola	3.4
FI	ELD GOAL PCT.	FG%
1.	Eli Holman - Detroit	FG% .615
1. 2.	Eli Holman - Detroit Cory Johnson - Valpo	
1. 2. 3.	Eli Holman - Detroit Cory Johnson - Valpo Willie Veasley - Butler	.615 .566 .481
1. 2. 3. 4.	Eli Holman - Detroit Cory Johnson - Valpo Willie Veasley - Butler Sirlester Martin - YSU	.615 .566 .481 .481
1. 2. 3.	Eli Holman - Detroit Cory Johnson - Valpo Willie Veasley - Butler	.615 .566 .481
1. 2. 3. 4. 5.	Eli Holman - Detroit Cory Johnson - Valpo Willie Veasley - Butler Sirlester Martin - YSU	.615 .566 .481 .481
1. 2. 3. 4. 5. TI 1.	Eli Holman - Detroit Cory Johnson - Valpo Willie Veasley - Butler Sirlester Martin - YSU Vaughn Duggins - WSU HREE-POINT PCT. Seth Evans - UWGB	.615 .566 .481 .481 .478
1. 2. 3. 4. 5. TH 1. 2.	Eli Holman - Detroit Cory Johnson - Valpo Willie Veasley - Butler Sirlester Martin - YSU Vaughn Duggins - WSU HREE-POINT PCT. Seth Evans - UWGB Geoff McCammon - Loyola	.615 .566 .481 .481 .478
1. 2. 3. 4. 5. TI 1. 2. 3.	Eli Holman - Detroit Cory Johnson - Valpo Willie Veasley - Butler Sirlester Martin - YSU Vaughn Duggins - WSU HREE-POINT PCT. Seth Evans - UWGB Geoff McCammon - Loyola Brandon Wood - Valpo	.615 .566 .481 .481 .478 3PT% .463
1. 2. 3. 4. 5. TI 1. 2. 3. 4.	Eli Holman - Detroit Cory Johnson - Valpo Willie Veasley - Butler Sirlester Martin - YSU Vaughn Duggins - WSU HREE-POINT PCT. Seth Evans - UWGB Geoff McCammon - Loyola Brandon Wood - Valpo Marcus Thomas - Loyola	.615 .566 .481 .478 3PT% .463 .458 .438 .431
1. 2. 3. 4. 5. TI 1. 2. 3.	Eli Holman - Detroit Cory Johnson - Valpo Willie Veasley - Butler Sirlester Martin - YSU Vaughn Duggins - WSU HREE-POINT PCT. Seth Evans - UWGB Geoff McCammon - Loyola Brandon Wood - Valpo	.615 .566 .481 .481 .478 3PT% .463 .458
1. 2. 3. 4. 5. TII 1. 2. 3. 4. 5.	Eli Holman - Detroit Cory Johnson - Valpo Willie Veasley - Butler Sirlester Martin - YSU Vaughn Duggins - WSU HREE-POINT PCT. Seth Evans - UWGB Geoff McCammon - Loyola Brandon Wood - Valpo Marcus Thomas - Loyola	.615 .566 .481 .478 3PT% .463 .458 .438 .431
1. 2. 3. 4. 5. TII 1. 2. 3. 4. 5.	Eli Holman - Detroit Cory Johnson - Valpo Willie Veasley - Butler Sirlester Martin - YSU Vaughn Duggins - WSU HREE-POINT PCT. Seth Evans - UWGB Geoff McCammon - Loyola Brandon Wood - Valpo Marcus Thomas - Loyola Brandon McPherson - Valpo	.615 .566 .481 .481 .478 3PT% .463 .458 .438 .431 .429
1. 2. 3. 4. 5. TH 1. 2. 3. 4. 5. FH 1. 2.	Eli Holman - Detroit Cory Johnson - Valpo Willie Veasley - Butler Sirlester Martin - YSU Vaughn Duggins - WSU HREE-POINT PCT. Seth Evans - UWGB Geoff McCammon - Loyola Brandon Wood - Valpo Marcus Thomas - Loyola Brandon McPherson - Valpo REE THROW PCT. Troy Tabler - WSU Jeremy Montgomery - CSU	.615 .566 .481 .481 .478 3PT% .463 .458 .438 .431 .429 FT% .918
1. 2. 3. 4. 5. TI 1. 2. 3. 4. 5. FI 1. 2. 3. 3.	Eli Holman - Detroit Cory Johnson - Valpo Willie Veasley - Butler Sirlester Martin - YSU Vaughn Duggins - WSU HREE-POINT PCT. Seth Evans - UWGB Geoff McCammon - Loyola Brandon Wood - Valpo Marcus Thomas - Loyola Brandon McPherson - Valpo REE THROW PCT. Troy Tabler - WSU Jeremy Montgomery - CSU Robo Kreps - UIC	.615 .566 .481 .481 .478 3PT% .463 .458 .438 .431 .429 FT% .918 .870 .865
1. 2. 3. 4. 5. TH 1. 2. 3. 4. 5. FH 1. 2.	Eli Holman - Detroit Cory Johnson - Valpo Willie Veasley - Butler Sirlester Martin - YSU Vaughn Duggins - WSU HREE-POINT PCT. Seth Evans - UWGB Geoff McCammon - Loyola Brandon Wood - Valpo Marcus Thomas - Loyola Brandon McPherson - Valpo REE THROW PCT. Troy Tabler - WSU Jeremy Montgomery - CSU	.615 .566 .481 .481 .478 3PT% .463 .458 .438 .431 .429 FT% .918


Division I Scoring Record: Since Valparaiso made its move to the Division I ranks in the late 1970's, the Crusaders have had a number of players who could fill up the scoring column. Names like Lubos Barton, David Redmon, Casey Schmidt, Tracy Gipson, Raitis Grafs, Dan Oppland and of course Bryce Drew reside atop the Crusaders' career points and points per game charts. None of them, however, have scored as many points in a single game as Brandon Wood did Nov. 27 at Georgia Southern. Wood connected on 13-of-18 from the floor, including three 3-pointers, and 10-of-12 from the foul line to score a Valpo Division I record 39 points, also setting a new Legends Classic single-game scoring mark.

Tri-Captains: Head coach Homer Drew has appointed a trio of Crusaders to serve as captains for the 2009-2010 season. Fifth-year senior Brandon McPherson, redshirt-junior Cory Johnson and junior Howard Little will represent the Crusaders in that capacity this year. For McPherson, it is the fourth straight season he has been tabbed a captain.

HEAD COACH HOMER DREW

Dr. Homer Drew has built a championship legacy at Valpo and developed a program considered by many to be among the best at the NCAA Division I mid-major level. One of the longest-tenured head coaches in the country, the 2009-2010 season marks the seventh season in Drew's second stint at the helm of the Crusader program, and 21st season at Valpo overall.

Drew ranks seventh among active Division I head coaches in career victories with 602 wins; a number which places him 32nd all-time among coaches with at least 10 years of Division I coaching experience. Drew surpassed the 600-win milestone for his career during the 2008-09 campaign with a 71-47 victory over Loyola on Feb. 13, 2009. He also coached his 1,000th game overall as a head coach in Valpo's Horizon League Championship matchup with Wright State last year.



Valparaiso at Loyola Saturday, January 23, 2010 - 3 p.m.

Men's Basketball Contact: Aaron Leavitt Aaron.Leavitt@valpo.edu 219.464.6953 (phone) * 219.464.5762 (fax) 1009 Union Street * Valparaiso, IN * 46383 www.valpoathletics.com

CRUSADER ALL-TIME LEADERS POINTS

	NAME	YEARS	POINTS
1.	Bryce Drew	1994-98	2,142
2.	Tracy Gipson	1989-93	1,785
3.	Dan Oppland	2002-06	1,780
4.	Lubos Barton	1998-02	1,675
5.	Raitis Grafs	1999-03	1,621
6.	Bruce Lindner	1967-70	1,539
7.	Dick Jones	1965-68	1,520
8.	Harry Bell	1984-88	1,508
9.	David Redmon	1992-95	1,470
10.	Jim Ford	1985-89	1,436
11.	John Wolfenberg	1970-73	1,430
12.	Jeff Simmons	1978-82	1,395
13.	Mike Jones	1986-90	1,378
14.	Milo Stovall	1998-02	1,345
15.	Chuck Kriston	1960-63	1,287
16.	Darryl Ashby	1974-78	1,247
17.	Lance Barker	1991-95	1,196
18.	Scott Anselm	1985-89	1,195
19.	Vern Curtis	1964-67	1,190
20.	Urule Igbavboa	2005-pres.	1,182

REBOUNDS

	NAME	YEARS	BOARDS
1.	Chris Ensminger	1992-96	910
2.	Raitis Grafs	1999-03	841
3.	Dan Oppland	2002-06	782
4.	Lubos Barton	1998-02	753
5.	Urule Igbavboa	2005-09	706
6.	Joaquim Gomes	2000-04	704
7.	John Wolfenberg	1970-73	702
8.	Jeff Simmons	1978-82	681
9.	Darryl Ashby	1974-78	662
10.	Harry Bell	1984-88	647
11.	Jim Ford	1985-89	641
12.	Ken Rakow	1964-67	622
13.	Wally Schultz	1970-73	584
14.	Bill Jenkins	1994-98	574
15.	Zoran Viskovic	1996-99	551
16.	Joel Oberman	1971-75	546
	Jon Robisch	1961-64	546
18.	Jim Stueve	1982-86	545
19.	Donald Bielke	1951-53	521
	Max Kipfer	1975-79	521

STEALS

	ગા	EALO	
	NAME	YEARS	STEALS
1.	Lubos Barton	1998-02	190
2.	Bryce Drew	1994-98	186
3.	Ali Berdiel	2001-06	176
4.	Scott Anselm	1985-89	174
5.	Milo Stovall	1998-02	165
6.	John McIlvain	1980-84	157
7.	Jamie Sykes	1993-98	150
8.	Raitis Grafs	1999-03	142
9.	Tracy Gipson	1989-93	138
10.	Jake Diebler	2005-pres.	130

McPherson Back on Track: Fifth-year senior guard Brandon McPherson became the 29th player in Crusader basketball history to reach the 1,000 point milestone last Saturday afternoon with a leaner from the baseline midway through the first half in the victory over Cleveland State. McPherson had struggled for a stretch of time prior to last weekend's games, scoring just 6.1 PPG on 34.1% FG and 22.2% 3PT shooting in the seven games from Concordia through Wright State while not reaching double figures once. But the senior has hit double figures three games in a row, leading all players against YSU with 22 points on 9-of-16 shooting and again pacing everybody versus CSU with 21 points on 8-of-11 shooting. Thursday, he scored ten points and matched a season high with five rebounds.

Wood Scores in Bunches: Redshirt sophomore guard Brandon Wood has proven to be among the most prolific scorers the Crusaders have seen in their D-I history, scoring 30 or more points twice already to join Bryce Drew and Dan Oppland as the only players in the last 15 years to score 30 multiple times in a career. Wood, who currently paces the Horizon League with 18.8 points/game and also ranks among the league's best in 3-point percentage, also has reached at least 20 points on seven other occasions, including 20 points in Valpo's win last Thursday over Youngstown State. Most recently, Wood led all players with 16 points in the win over UIC.

Johnson Remains Steady in the Post: Redshirt junior forward Cory Johnson has been a model of consistency down low this year for a mainly perimeter-based Crusader team. Despite not reaching double figures for the first time this calendar year against UIC, Johnson posted nine points and matched season highs with 12 rebounds and four assists. The redshirt junior, who has scored in double figures in 17 of Valpo's 20 games and has paced the Crusaders in rebounding 12 times, is fifth in the league in scoring, sixth in rebounding and second in field goal percentage.

Rowdy Grabs the Boards: Freshman guard Ryan Broekhoff has stepped up his game of late, especially when it comes to hitting the glass. Broekhoff, who had a big all-around game last Saturday in the win over Cleveland State with 14 points, three assists and three blocked shots, matched his season best with eight boards against the Vikings, but surpassed that last time out at UIC with nine rebounds. Over the last three games, the freshman is averaging 7.3 RPG.

Little Hits 500: Junior guard Howard Little matched his season high in the scoring column with 14 points off the bench Thursday at UIC, including a career-best seven made free throws. His fifth make of the game from the charity stripe, which came with 10:51 to play, got the junior to 500 career points. Little is the second Crusader to reach 500 points in the last four games, as Michael Rogers did it at Wright State on the 10th.

Quickly: Rogers was the fourth Crusader in double figures against UIC, scoring 11 points, his fourth double-digit output of the year ... after committing 20 or more fouls nine times in the season's first 13 games, Valpo has committed less than 20 fouls in six of the last seven contests ... Johnson is one of just two players in league-only play in the top-ten in both scoring and rebounding (Sirlester Martin - YSU).

CRUSADER ALL-TIME LEADERS ASSISTS

	,,,,,,	VIII A DO	4.0000
	NAME	YEARS	ASTS
1.	Bryce Drew	1994-98	626
2.	John McIlvain	1980-84	582
3.	Ali Berdiel	2001-06	507
4.	Jarryd Loyd	2004-08	405
5.	Todd Smith	1985-89	368
6.	Scott Anselm	1985-89	360
	Lubos Barton	1998-02	360
8.	Jamie Sykes	1993-98	359
9.	Rob Cavanaugh	1990-94	329
10.	Tracy Gipson	1989-93	316
11.	Milo Stovall	1998-02	295
12.	Jared Nuness	1997-02	290
13.	Tim Hostetler	1974-78	284
14.	Greg Tonagel	1998-04	280
15.	Brandon McPherson	2005-pres.	264
16.	Ron Howard	2003-06	247
17.	Jake Diebler	2005-09	225
18.	Mike Jones	1986-90	217
	Darryl Ashby	1974-78	201
20.	Randy Okrzesik	1980-82	200

FIELD GOAL PCT.

			\mathbf{O} I.
	NAME	YEARS	FG%
1.	Zoran Viskovic	1996-99	59.5%
2.	Ivan Vujic	1998-00	56.3%
3.	Raitis Grafs	1999-03	55.7%
4.	Urule Igbavboa	2005-pres.	53.6%
5.	Chris Ensminger	1992-96	52.3%
6.	Morris Smith*	1979-81	52.2%
7.	Dan Oppland	2002-06	51.7%
8.	Jeff Simmons	1978-82	51.5%
9.	Bill Jenkins	1994-98	50.4%
10.	Anthony Allison	1994-96	50.1%


Minimum 500 field goal attempts

* - Failed to meet min. attempts requirement, but retains position when given minimum

THREE-POINT PCT.

			\mathbf{v}
	NAME	YEARS	3PT%
1.	Samuel Haanpää	2006-08	44.5%
2.	Bryce Drew	1994-98	43.5%
	Shawn Huff	2004-08	43.5%
4.	Lance Barker	1991-95	42.8%
5.	Seth Colclasure	2002-06	42.6%
6.	Rob Cavanaugh	1990-94	42.3%
7.	Brandon McPherson	2005-pres.	41.3%
8.	Casey Schmidt	1992-94	41.0%
9.	Mike Jones	1986-90	40.9%
10.	Scott Anselm	1985-89	39.1%
	3.51.1		

Minimum 150 career attempts



Valparaiso at Loyola Saturday, January 23, 2010 - 3 p.m.

Men's Basketball Contact: Aaron Leavitt Aaron.Leavitt@valpo.edu 219.464.6953 (phone) * 219.464.5762 (fax) 1009 Union Street * Valparaiso, IN * 46383 nww.valpoathletics.com

TEAM COMPARISON

1 = 7 (11)		11001
	VALPO	LOYOL
Record	9-11	12-6
Points Scored	70.6	64.6
Points Allowed	72.1	62.3
First Half Pts.	33.9	29.8
Second Half Pts.	36.7	34.8
FG%	46.3%	41.9%
Opp. FG%	45.5%	41.5%
3-pt. %	38.0%	36.3%
Opp. 3-pt. %	35.6%	33.2%
Free Throw %	70.1%	68.2%
Total Rebounds	31.7	37.9
Offensive Rebs.	10.2	13.2
Reb. Margin	-1.5	+6.3
Assists	14.7	13.4
Turnovers	14.6	14.6
TO Forced	14.2	12.7
Steals	7.5	5.6
Blocks	2.1	3.2
Fouls	19.4	17.1
Home Attendance	e 2,598	2,078

	GAIVIE-DI-GAIVIE											
OPPONENT	DATE	SCORE	W/L	FG-FGA	PCT	3FG-FGA	PCT	FT-FTA	PCT	REB	ASST	TO
at Ball State	11/13	88-78	L	27-63	.429	7-22	.318	17-24	.708	29	18	9
at #6/4 UNC	11/15	88-77	L	29-67	.433	12-27	.444	7-10	.700	23	14	9
IU-South Bend	11/19	78-56	W	26-51	.510	7-19	.368	19-29	.655	38	13	19
at #2/2 Mich. St.	11/22	90-60	L	21-64	.328	4-23	.174	14-21	.667	31	12	9
at Georgia Southern	11/27	97-89	W	31-55	.564	9-17	.529	26-32	.813	34	23	19
vs. Troy	11/28	80-64	L	23-60	.383	9-27	.333	9-13	.692	31	16	14
vs. ArkFort Smith	11/29	86-74	W	35-60	.583	8-17	.471	8-14	.571	34	24	11
at #23/20 Butler *	12/5	84-67	L	24-45	.533	7-15	.467	12-15	.800	20	14	15
at #5/5 Purdue	12/9	86-62	L	19-45	.422	5-18	.278	19-24	.792	28	9	18
Toledo	12/12	81-49	W	31-59	.525	12-23	.522	7-13	.538	34	18	9
Concordia	12/19	83-57	W	33-62	.532	8-19	.421	9-15	.600	45	27	19
at IPFW	12/22	75-72	L	25-50	.500	5-17	.294	17-27	.630	36	9	18
at Akron	12/27	77-57	L	18-40	.450	6-16	.375	15-21	.714	22	5	18
Milwaukee *	12/31	55-54	W	20-51	.392	7-15	.467	8-10	.800	31	10	15
Green Bay *	1/2	64-58	L	18-48	.375	4-17	.235	18-23	.783	31	10	13
at Detroit *	1/8	77-67	L	26-51	.510	7-15	.467	8-11	.727	26	14	17
at Wright St. *	1/10	59-57	L	22-45	.489	9-18	.500	4-7	.571	31	15	19
Youngstown St. *	1/14	70-66	W	25-58	.431	8-18	.444	12-16	.750	35	12	10
Cleveland St. *	1/16	78-71	W	29-51	.569	8-20	.400	12-22	.545	34	20	16
at UIC *	1/21	64-58	W	17-53	.321	4-21	.190	26-34	.765	41	10	14

CAME-BY-GAME

2009-10 TEAM MILESTONES


Most points 97, at Georgia Southern Fewest points 55, Milwaukee Most points allowed 90, at Michigan St. Fewest points allowed 49, Toledo Highest FG percentage .583, vs. Ark.-Fort Smith Lowest FG percentage .321, at UIC Highest opponent FG percentage .578, at Ball St. Lowest opponent FG percentage .310, Concordia Most three-pointers made 12, twice Most three-pointers attempted 27, twice 11, vs. Ark.-Fort Smith Most three-point makes allowed Fewest three-point makes allowed 1, Toledo Most free throws made 26, twice Most free throws attempted 34, at UIC Most free throw makes allowed 32, at Ball St. Fewest free throw makes allowed 7, Milwaukee Most rebounds 45, Concordia Most offensive rebounds 19, at UIC Fewest rebounds 20, at Butler Most rebounds allowed 45, at Michigan St. Fewest rebounds allowed 21, at Butler Most assists 27, Concordia Fewest assists 5, at Akron 19, four times Most turnovers Fewest turnovers 9, four times Most turnovers forced 20, at Georgia Southern Fewest opponent turnovers 9, twice Most fouls 30, at Ball St. Fewest fouls 12, Cleveland St.

2009-10 INDIVIDUAL MILESTONES

39, Wood at Georgia Southern Most points, game Most points, half 21, Wood at Georgia Southern (1st) Highest FG% (min. 5 att.) .800, Kenney Milwaukee 1.000, Johnson at Detroit Highest 3PT% (min. 3 att.) Highest FT% (min. 4 att.) 1.000, nine times (M.R. Broekhoff at UIC) Most rebounds 12, twice (M.R. Johnson at UIC) Most assists 7, Kenney vs. Ark.-Fort Smith 7, Johnson at IPFW Most turnovers 5, Johnson at Purdue Most steals Most blocks 3, twice (M.R. Broekhoff CSU) 37, twice (M.R. Johnson at Detroit) Most minutes played

VALPO'S RECORD WHEN...

Shooting better than opp.	7-2
Shooting worse than opp.	2-8
Leading at halftime	8-2
Trailing at halftime	1-9
Outrebounding opp.	5-1
Outrebounded by opp.	4-10
Scoring 75+ points	6-2
Scoring 70-74 points	1-1
Scoring 60-69 points	1-5
Scoring less than 60	1-3
Committing more TOs	5-8
Committing fewer TOs	4-3
Game decided by 5 or less pts.	2-2
Game decided by 6-10 pts.	3-3
Game decided by 11-15 pts.	1-1
Game decided by 15+ pts.	3-5
Making more threes than opp.	3-6



Valparaiso at Loyola Saturday, January 23, 2010 - 3 p.m.

Men's Basketball Contact: Aaron Leavitt
Aaron.Leavitt@valpo.edu
219.464.6953 (phone) * 219.464.5762 (fax)
1009 Union Street * Valparaiso, IN * 46383
www.valpoathletics.com



#1 MICHAEL ROGERS

Guard * Junior * 6'6" Kingston, Jamaica/ Redemption [N.Y.] Christian

- Has appeared in all 20 games this season, making ten starts
- Posted 11 points, including a pair of 3-pointers, and four rebounds in win last time out at UIC
- Surpassed 500-point milestone for his career with a quartet of 3-pointers 1/10 at Wright St., matching season high with 12 points
- Came off bench with 11 points, five rebounds and season-high three assists 12/19 vs. Concordia
- Scored nine points on a trio of 3-pointers 12/12 against Toledo
- Connected on three trifectas en route to 12 points 12/5 at #23/20 Butler
- Matched career best with four free throws made 11/27 at Georgia Southern

www.varpounterics.com													
Opponent Date			FG-FGA	3FG-FGA			REB	PF	Α	то	Blk	StI	Pts
at Ball St. 11/13	*	12	2-3	0-0	2-2	0-2	2	0	1	0	0	1	6
at #6/4 UNC 11/15	*	20	0-3	0-3	0-0	0-1	1	1	2	0	0	2	0
IU-South Bend 11/19)	20	1-5	1-4	1-2	2-4	6	0	0	2	0	0	4
at #2/2 MSU 11/22	*	22	2-7	0-4	0-0	3-1	4	1	1	2	0	0	4
at Ga. Southern 11/27	,	14	1-2	1-1	4-4	0-1	1	0	0	2	0	1	7
vs. Troy 11/28	1	10	0-2	0-2	0-0	0-0	0	0	0	1	0	3	0
vs. ArkFort Smith 11/29)	14	4-4	1-1	0-0	0-1	1	1	1	1	0	0	9
at #23/20 Butler 12/5		25	4-6	3-4	1-2	1-1	2	2	2	1	1	0	12
at #5/5 Purdue 12/9		16	3-6	1-3	0-0	0-2	2	3	1	2	0	0	7
Toledo 12/12	2	15	3-6	3-4	0-0	2-1	3	0	1	0	0	1	9
Concordia (Wis.) 12/19)	21	4-8	2-4	1-2	2-3	5	2	3	2	0	1	11
at IPFW 12/22	2	10	1-1	0-0	0-0	1-0	1	4	0	1	1	0	2
at Akron 12/27	,	15	0-2	0-1	1-2	0-1	1	2	1	1	0	0	1
Milwaukee 12/31	*	34	4-10	0-2	0-0	0-2	2	2	1	3	0	1	8
Green Bay 1/2	*	28	1-4	1-3	0-0	0-1	1	3	1	1	0	0	3
at Detroit 1/8	*	32	2-6	1-2	0-0	1-2	3	3	1	3	0	0	5
at Wright St. 1/10	*	24	4-7	4-6	0-0	1-0	1	1	0	3	0	0	12
Youngstown St. 1/14	*	28	2-7	0-1	0-0	4-2	6	1	0	0	2	1	4
Cleveland St. 1/16	*	17	0-3	0-1	1-2	2-1	3	0	1	3	0	0	1
at UIC 1/21	*	23	4-7	2-3	1-2	1-3	4	2	0	0	0	1	11
2009-2010	20-10	400	42-99	20-49	12-18	20-29	49	28	17	28	4	12	116
Pct./Per Game	20-10	20.0	.424	.408	.667	20-23	2.5	20	0.9	20	•	12	5.8
CAREER Pct./Per Game	82-45	1741 21.2	200-456	67-201 .333	58-89 .652	96-204	3.7	115	73 0.9	110	11	55	525 6.4
rou/rei Gaille		21.2	.439	.555	.032		3.7		0.9				0.4

Season Highs

 Points
 12, twice (M.R. 1/10/10)

 Rebounds
 6, twice (M.R. 1/14/10)

 Assists
 3, Concordia (12/19/09)

 FG Made
 4, six times (M.R. 1/12/1/00)

 3Pt Made
 4, at Wright St. (1/10/10)

 FT Made
 4, at Georgia Southern (11/27/09)

Career Highs

 Points
 23, Marian (11/15/08)

 Rebounds
 15, Wright St. (1/10/09)

 Assists
 6, Green Bay (1/24/09)

 FG Made
 11, Marian (11/15/08)

 3Pt Made
 5, Wright St. (3/1/08)

 FT Made
 4, four times (M.R. 11/27/09)



#4 CORY JOHNSON

Forward * Sr./Jr. * 6'7" Duluth, Minn/Duluth East [lowa State]

- Only Crusader to start all 20 games this year
- Ranks among league's best in scoring (15.4, 5th), rebounding (6.5, 6th) and field goal pct. (.566, 2nd)
- Has scored in double figures 17 times, including 20 or more points on five occasions
- Paced Crusaders in rebounding in 12 games
- Held to just nine points last time out at UIC, but matched season highs with 12 rebounds and four assists in the victory
- Hit first three 3-pointers of season in 10-of-16 effort en route to career-best 31 points 1/8 at Detroit
- Scored 26 points on 12-of-16 shooting 11/29 vs. Arkansas-Fort Smith
- Recorded double-double with 16 points and 12 rebounds 11/19 against IU-South Bend

Onnonent	Date	GS	Min	FG-FGA	SEC ECA	FT-FTA	O-D	REB	PF	Α	то	Blk	Stl	Pts
Opponent														
at Ball St.	11/13		35	9-14	0-1	3-8	4-5	9	2	0	2	0	3	21
at #6/4 UNC	11/15		29	3-11	0-1	1-1	3-2	5	4	4	3	0	1	7
IU-South Bend	11/19		34	6-9	0-0	4-6	4-8	12	2	1	1	2	2	16
at #2/2 MSU	11/22	*	30	6-14	0-1	4-9	1-1	2	1	1	2	0	0	16
at Ga. Southern	11/27	*	16	4-9	0-0	6-7	3-2	5	5	2	2	0	0	14
vs. Troy	11/28	*	23	4-10	0-0	3-4	5-3	8	1	0	1	1	0	11
vs. ArkFort Smith	11/29	*	34	12-16	0-0	2-5	4-5	9	2	2	3	3	0	26
at #23/20 Butler	12/5	*	27	6-8	0-0	5-5	1-4	5	4	2	2	0	0	17
at #5/5 Purdue	12/9	*	27	3-7	0-1	5-6	2-2	4	4	2	2	0	5	11
Toledo	12/12	*	26	7-10	0-0	1-3	3-6	9	1	1	0	1	3	15
Concordia (Wis.)	12/19	*	21	9-13	0-0	2-2	2-3	5	0	1	2	2	2	20
at IPFW	12/22	*	34	7-9	0-0	8-13	4-4	8	4	0	7	0	1	22
at Akron	12/27	*	27	4-6	0-0	3-4	0-2	2	2	0	3	0	1	11
Milwaukee	12/31	*	29	2-8	0-0	1-1	0-5	5	3	0	2	0	2	5
Green Bay	1/2	*	28	3-6	0-0	8-9	1-2	3	5	0	3	1	0	14
at Detroit	1/8	*	37	10-16	3-3	8-10	3-2	5	2	2	1	1	1	31
at Wright St.	1/10	*	33	7-9	2-2	1-3	3-6	9	2	1	5	1	1	17
Youngstown St.	1/14	*	33	4-11	1-2	1-2	1-5	6	1	2	3	0	1	10
Cleveland St.	1/16	*	33	4-7	2-3	5-10	1-6	7	3	0	2	2	1	15
at UIC	1/21	*	32	2-5	0-1	5-6	6-6	12	2	4	6	1	1	9
2009-2010 Pct./Per Game		20-20	588 29.4	112-198 .566	8-15 .533	76-114 .667	51-79	130 6.5	50	25 1.3	52	15	25	308 15.4

Season Highs

 Points
 31, at Detroit (1/8/10)

 Rebounds
 12, twice (M.R. 1/21/10)

 Assists
 4, twice (M.R. 1/21/10)

 FG Made 12, vs. Ark.-Fort Smith (11/29/09)
 37t Made

 3, at Detroit (1/8/10)
 4 twice (M.R. 1/21/10)

 FT Made
 8, three times (M.R. 1/8/10)

Career Highs (at Valpo)

 Points
 31, at Detroit (1/8/10)

 Rebounds
 12, twice (M.R. 1/21/10)

 Assists
 4, twice (M.R. 1/21/10)

 FG Made 12, vs. Ark.-Fort Smith (11/29/09)
 3, at Detroit (1/8/10)

 FT Made
 8, three times (M.R. 1/8/10)



Valparaiso at Loyola Saturday, January 23, 2010 - 3 p.m.

Men's Baskethall Contact: Aaron Leavitt
Aaron.Leavitt@valpo.edu
219.464.6953 (phone) * 219.464.5762 (fax)
1009 Union Street * Valparaiso, IN * 46383
www.valpoathletics.com



#5 CAMERON WITT

Forward * Sophomore * 6'9" Launceston, Tasmania, Australia/Launceston

- Has appeared in 18 of Valpo's 20 games this year
- Saw 14 minutes of action 1/2 against Green Bay, going for four points and four rebounds
- Played key 11 minutes in first half 12/31 against Milwaukee, tying for team-high honors and setting a season high with five rebounds
- Made first start of season 12/27 at Akron
- Posted season-best six points 11/28 vs. Troy
- Saw a season-high 19 minutes of action 11/15 at #6/4 North Carolina
- Matched career best with four assists against the Tar Heels

Ī	Opponent	Date	GS	Min	FG-FGA	3FG-FGA	FT-FTA	O-D	REB	PF	Α	ТО	Blk	Stl	Pts
	at Ball St.	11/13		11	0-2	0-1	0-0	0-1	1	4	1	0	0	0	0
	at #6/4 UNC	11/15		19	0-3	0-0	0-0	0-1	1	3	4	1	1	0	0
	IU-South Bend	11/19		2	0-0	0-0	0-0	0-0	0	2	0	2	0	0	0
	at #2/2 MSU	11/22		7	0-2	0-0	0-0	0-0	0	3	0	0	0	0	0
	at Ga. Southern	11/27		13	1-4	0-0	0-0	0-1	1	4	1	1	0	1	2
	vs. Troy	11/28		14	3-6	0-0	0-0	0-3	3	5	2	3	0	0	6
	vs. ArkFort Smith	11/29		2	1-2	0-0	0-0	0-0	0	1	0	0	0	0	2
	at #23/20 Butler	12/5					Di	d Not F	Play						
J	at #5/5 Purdue	12/9		11	0-0	0-0	0-0	1-1	2	1	0	2	0	0	0
1	Toledo	12/12		14	1-3	0-0	0-0	0-2	2	4	1	1	1	0	2
	Concordia (Wis.)	12/19		9	1-3	0-0	0-0	1-1	2	4	0	2	0	0	2
	at IPFW	12/22		1	0-0	0-0	0-0	0-1	1	0	0	0	0	0	0
	at Akron	12/27	*	13	0-1	0-0	0-0	0-1	1	5	0	1	0	0	0
	Milwaukee	12/31		11	1-2	0-0	0-0	3-2	5	1	0	2	1	0	2
	Green Bay	1/2		15	2-4	0-0	0-1	1-3	4	1	0	1	0	0	4
	at Detroit	1/8					Di	d Not F	Play						
,	at Wright St.	1/10		5	0-0	0-0	0-0	0-1	1	0	0	0	0	0	0
	Youngstown St.	1/14		6	1-2	0-0	0-0	0-1	1	4	0	0	0	0	2
	Cleveland St.	1/16		6	1-2	0-0	0-0	1-1	2	0	0	1	0	0	2
١.	at UIC	1/21		9	0-1	0-0	0-0	0-0	0	2	0	0	0	0	0
	2009-2010		18-1	168	12-37	0-1	0-1	7-20	27	44	9	17	3	1	24
	Pct./Per Game			9.3	.324	.000	.000		1.5		0.5				1.3
	CAREER		49-10	584	75-171	3-21	16-33	32-51		109	24	52	16	4	169
:	Pct./Per Game			11.9	.439	.143	.485		1.7		0.5				3.4

Points Rebounds Assists FG Made 3Pt Made FT Made

Season Highs
6, vs. Troy (11/28/09)
5, Milwaukee (12/31/09)
4, at North Carolina (11/15/09)
3, vs. Troy (11/28/09)
None

None

Points Rebounds Assists FG Made 3Pt Made

FT Made

Career Highs

16, Marian (11/15/08)
7, twice (M.R. 2/18/09)
4, twice (M.R. 11/15/09)
8, Marian (11/15/08)
1, three times (M.R. 2/7/09)
3, twice (M.R. 2/21/09)



#10 BRANDON McPHERSON

Guard * 5th/Sr. * 6'1" Indianapolis, Ind./ Lawrence North

- Has appeared in all 20 games this year, making 14 starts
- Fifth-year senior became 29th player in Valpo history to pass 1,000 career points 1/16 against Cleveland St. en route to 21 points on 8-of-11 shooting
- Currently ranks fifth in the league in 3-point percentage (.429)
- Seventh in Crusader history in career 3-point percentage (.413); tenth in 3-pointers made (138)
- Leads team in assists with 2.5/game; 264 career assists ranks 15th in Crusader history
- Has scored in double figures nine times on the year
- Hit career-best nine shots from the field, including four 3-pointers, to score 22 points 1/14 in win over YSU
- Set a new career high with 25 points 11/19 against IU-South Bend, including five 3-pointers

	Opponent	Date	GS		FG-FGA	3FG-FGA		O-D	REB	PF	Α	ТО	Blk	Stl	Pts
	at Ball St.	11/13		29	2-7	1-4	6-7	1-2	3	2	6	1	0	0	11
	at #6/4 UNC	11/15		31	7-14	4-6	2-2	0-2	2	4	0	1	0	1	20
	IU-South Bend	11/19		28	7-9	5-6	6-8	0-1	1	3	2	4	0	1	25
	at #2/2 MSU	11/22		28	3-10	2-5	1-2	0-2	2	4	3	1	0	0	9
	at Ga. Southern	11/27	*	33	3-7	2-3	2-2	1-2	3	4	6	4	0	2	10
	vs. Troy	11/28	*	20	2-5	2-5	0-0	0-1	1	1	3	2	0	1	6
	vs. ArkFort Smith	11/29		31	6-12	4-8	2-2	0-2	2	2	4	2	0	1	18
	at #23/20 Butler	12/5	*	31	2-6	0-1	2-2	2-0	2	1	3	4	0	2	6
	at #5/5 Purdue	12/9		25	1-2	0-1	2-2	0-0	0	2	1	1	0	0	4
	Toledo	12/12	*	24	5-13	3-8	2-2	0-1	1	3	3	1	0	0	15
	Concordia (Wis.)	12/19	*	23	3-8	1-3	1-2	0-5	5	4	1	0	1	0	8
	at IPFW	12/22	*	31	3-10	0-3	2-2	0-1	1	5	2	3	0	0	8
	at Akron	12/27		23	2-4	1-3	3-3	0-2	2	1	0	2	0	0	8
	Milwaukee	12/31		21	1-5	0-1	1-2	0-0	0	2	3	1	1	1	3
	Green Bay	1/2		20	2-6	1-3	2-2	0-1	1	3	4	1	0	0	7
3	at Detroit	1/8		21	1-5	0-3	0-0	0-0	0	3	1	3	0	0	2
7	at Wright St.	1/10	*	26	3-6	1-2	0-0	0-1	1	4	1	2	0	0	7
	Youngstown St.	1/14	*	32	9-16	4-6	0-0	0-3	3	3	2	0	0	3	22
•	Cleveland St.	1/16	*	29	8-11	2-4	3-3	0-0	0	2	2	3	0	1	21
	at UIC	1/21	*	29	3-6	0-2	4-6	2-3	5	1	2	1	0	2	10
-															
	2009-2010		20-14	535	73-162	33-77	41-49	6-29	35	54	49	37	2	15	220
	Pct./Per Game			26.8	.451	.429	.837		1.8		2.5				11.0
	CAREER		117-72	2773	353-751	138-334	181-233	44-188	3 232	264	264	179	12	59	1025
-	Pct./Per Game			23.7	.470	.413	.777		2.0		2.3				8.8

Season Highs 25, IUSI

 Points
 25, IUSB (11/19/09)

 Rebounds
 5, twice (M.R. 1/21/10)

 Assists
 6, twice (M.R. 11/27/09)


 FG Made
 9, Youngstown St. (1/14/10)

 3Pt Made
 5, IUSB (11/19/09)

 FT Made
 6, twice (M.R. 11/19/09)

Career Highs

Points 25, IUSB (11/19/09)
Rebounds 6, twice (M.R. 2/1/07)
Assists 9, Marquette (11/27/06)
FG Made 9, Youngstown St. (1/14/10)
3Pt Made 8, twice (M.R. 11/19/09)
FT Made 8, twice (M.R. 12/23/06)



Valparaiso at Loyola Saturday, January 23, 2010 - 3 p.m.

> Men's Basketball Contact: Aaron Leavitt Aaron.Leavitt@valpo.edu 219.464.6953 (phone) * 219.464.5762 (fax) 1009 Union Street * Valparaiso, IN * 46383 www.valpoathletics.com



#14 **HOWARD** LITTLE

Guard * Junior * 6'3" Chicago, III./Stoneridge [Calif.] School

- Has appeared in all 20 of Valpo's games this season, making 12 starts
- Surpassed 500 points for his career last time out at UIC, matching a season-best with 14 points and setting a new career high with seven made free throws
- Leads Crusaders in steals (1.4/game); ranks third on squad in rebounding (4.0/game)
- Has scored in double figures six times on the year
- Paced Valpo and tied season high with seven rebounds 1/8 at Detroit
- Posted ten points, five rebounds (including four offensive) and three steals 1/2 against Green Bay
- Scored a season-high 14 points 12/5 at #23/20 Butler, going 6-of-10 from the floor
- Pulled down seven rebounds 12/22 at IPFW

					wwn	v.vaipoainie	iiis.com							
Opponent	Date	GS	Min	FG-FGA	3FG-FGA	FT-FTA	O-D	REB	PF	Α	то	Blk	StI	Pts
at Ball St.	11/13	*	20	4-6	2-3	0-0	1-2	3	5	0	1	1	2	10
at #6/4 UNC	11/15	*	15	1-6	0-2	0-0	1-3	4	3	0	1	0	1	2
IU-South Bend	11/19	*	31	5-9	0-2	1-3	1-3	4	2	2	0	1	2	11
at #2/2 MSU	11/22	*	26	1-4	0-1	0-0	5-1	6	1	3	0	0	3	2
at Ga. Southern	11/27		24	2-3	0-0	2-3	1-3	4	3	4	2	0	4	6
vs. Troy	11/28		13	1-6	0-2	0-0	0-2	2	0	0	1	0	1	2
vs. ArkFort Smith	11/29		30	3-7	2-2	2-2	3-2	5	4	3	1	0	2	10
at #23/20 Butler	12/5		31	6-10	0-3	2-4	0-2	2	1	3	1	0	1	14
at #5/5 Purdue	12/9	*	25	0-3	0-2	1-2	0-3	3	4	0	3	0	1	1
Toledo	12/12	*	24	2-5	1-2	0-0	0-3	3	1	0	0	0	1	5
Concordia (Wis.)	12/19	*	24	1-4	0-2	0-1	4-2	6	2	5	3	1	0	2
at IPFW	12/22	*	26	2-5	0-1	1-2	1-6	7	5	0	1	0	1	5
at Akron	12/27	*	27	2-4	0-1	2-4	1-3	4	2	2	4	0	0	6
Milwaukee	12/31	*	14	1-3	0-0	0-1	2-2	4	1	0	1	1	0	2
Green Bay	1/2	*	30	4-7	0-2	2-4	4-1	5	5	1	3	0	3	10
at Detroit	1/8	*	20	3-3	0-0	0-0	3-4	7	1	2	1	0	2	6
at Wright St.	1/10		17	1-3	0-1	0-1	1-2	3	3	1	0	0	1	2
Youngstown St.	1/14		20	2-4	0-1	2-4	1-0	1	1	0	0	0	0	6
Cleveland St.	1/16		17	3-4	0-0	0-0	2-1	3	2	5	1	0	0	6
at UIC	1/21		26	3-7	1-3	7-9	3-1	4	3	2	1	0	3	14
2009-2010 Pct./Per Game		20-12	460 23.0	47-103 .456	6-30 .200	22-40 .550	34-46	80 4.0	49	33 1.7	25	4	28	122 6.1
CAREER Pct./Per Game		86-43	1698 19.7	182-433 .420	52-160 .325	86-155 .555	118-158	3.2 3.2	178	92 1.1	98	8	90	502 5.8

	Season Highs
Points	14, twice (M.R. 1/21/10)
Rebounds	7, twice (M.R. 1/8/10)
Assists	5, twice (M.R. 1/16/10)
FG Made	6, at Butler (12/5/09)
3Pt Made	2, twice (M.R. 11/29/09)
FT Made	7, at UIC (1/21/10)

	Career Highs
Points	28, Green Bay (1/24/09)
Rebounds	14, vs. Iona (11/22/08)
Assists	5, twice (M.R. 1/16/10)
FG Made	9, Green Bay (1/24/09)
3Pt Made	6, Green Bay (1/24/09)
FT Made	7, at UIC (1/21/10)



#20 **TOMMY KURTH**

Guard * Freshman * 6'1" Osceola, Ind./ Penn


- Freshman has appeared in 19 games this year, starting each of the last 12
- Solid ballhandler is second on team with assist/ turnover ratio of 1.65
- Matched season-best with five assists 1/16 in win over Cleveland State
- Pulled down a career-best six rebounds at IPFW
- Handed out four assists and registered four steals 12/19 against Concordia
- Knocked down a pair of triples for career-high six points 12/5 at Butler
- Dished out five assists without committing a turnover in first career game 11/13 at Ball State

	Opponent	Date	GS		FG-FGA	3FG-FGA		O-D	REB	PF	Α	то	Blk	StI	Pts
	at Ball St.	11/13		21	0-3	0-3	0-0	0-1	1	2	5	0	0	2	0
	at #6/4 UNC	11/15		8	1-1	1-1	0-2	0-0	0	2	0	0	0	0	3
	IU-South Bend	11/19		8	1-1	1-1	0-0	0-1	1	1	0	0	0	0	3
	at #2/2 MSU	11/22		15	0-1	0-1	0-0	0-1	1	3	1	0	1	1	0
	at Ga. Southern	11/27		3	0-0	0-0	0-0	0-0	0	0	0	1	0	0	0
	vs. Troy	11/28		14	0-3	0-2	0-0	0-2	2	1	2	0	0	2	0
	vs. ArkFort Smith	11/29					Di	d Not F	Play						
	at #23/20 Butler	12/5		16	2-2	2-2	0-0	0-1	1	3	2	1	0	1	6
.	at #5/5 Purdue	12/9	*	26	1-3	0-2	1-1	0-0	0	1	2	2	0	1	3
'	Toledo	12/12	*	27	1-1	1-1	1-3	0-4	4	1	2	0	0	1	4
	Concordia (Wis.)	12/19	*	28	0-0	0-0	0-0	0-3	3	2	4	1	0	4	0
	at IPFW	12/22	*	27	1-4	1-3	0-0	1-5	6	1	1	2	0	1	3
	at Akron	12/27	*	25	0-1	0-1	0-0	0-1	1	3	0	3	0	1	0
	Milwaukee	12/31	*	21	0-1	0-1	0-0	0-2	2	2	2	0	0	0	0
	Green Bay	1/2	*	20	0-0	0-0	2-3	0-1	1	0	1	0	0	0	2
-	at Detroit	1/8	*	28	1-3	1-2	0-0	0-4	4	1	1	1	0	1	3
	at Wright St.	1/10	*	20	2-2	0-0	1-1	0-2	2	1	3	2	0	0	5
/	Youngstown St.	1/14	*	24	0-1	0-1	3-4	0-3	3	2	1	2	0	2	3
	Cleveland St.	1/16	*	33	1-4	1-4	0-1	0-3	3	2	5	2	0	0	3
	at UIC	1/21	*	24	0-4	0-2	0-0	1-0	1	1	1	3	0	0	0
ı															
	2009-2010		19-12	388	11-35	8-27	8-15	2-34	36	29	33	20	1	17	38
,	Pct./Per Game			20.4	.314	.296	.533		1.9		1.7				2.0

Season Highs 6, at Butler (12/5/09) 6, at IPFW (12/22/09) Rebounds 5, twice (M.R. 1/16/10) Assists FG Made 2, twice (M.R. 1/10/10) 3Pt Made 2, at Butler (12/5/09) FT Made 3, Youngstown St. (1/14/10)

Points

Career Highs Points 6, at Butler (12/5/09) Rebounds 6, at IPFW (12/22/09) 5, twice (M.R. 1/16/10) Assists FG Made 2, twice (M.R. 1/10/10) 3Pt Made 2, at Butler (12/5/09 FT Made 3, Youngstown St. (1/14/10)



Valparaiso at Loyola Saturday, January 23, 2010 - 3 p.m.

> Men's Basketball Contact: Aaron Leavitt Aaron.Leavitt@valpo.edu 219.464.6953 (phone) * 219.464.5762 (fax) 1009 Union Street * Valparaiso, IN * 46383 www.valpoathletics.com



#23 MATT KENNEY

Guard * Freshman * 6'3" Mooresville, Ind./ Mooresville

- Has appeared in all 19 games, making five starts
- Leads team with 2.87 assist/turnover ratio and is tied for second on squad with 2.2 assists/game
- Played career-high 26 minutes 12/31 in win over Milwaukee, scoring ten points on 4-of-5 shooting
- Knocked down three 3-pointers en route to careerhigh 11 points 11/28 vs. Troy
- Registered seven assists without a turnover in win over Arkansas-Fort Smith 11/29

						"""	in composition	100100777								
	Opponent	Date	GS		FG-FGA	3FG-FGA			REB	PF	Α	то	Blk	Stl	Pts	Ī
	at Ball St.	11/13		20	0-1	0-1	2-3	2-0	2	4	2	1	0	1	2	
	at #6/4 UNC	11/15		24	3-6	0-1	2-2	2-1	3	0	3	0	0	2	8	
	IU-South Bend	11/19		21	0-5	0-2	0-0	0-2	2	2	1	0	0	1	0	
	at #2/2 MSU	11/22		9	0-1	0-1	0-0	0-2	2	1	2	1	0	0	0	
	at Ga. Southern	11/27	*	14	1-2	0-1	0-0	0-1	1	0	2	1	0	1	2	
	vs. Troy	11/28	*	23	3-5	3-5	2-2	0-0	0	1	2	2	0	0	11	
	vs. ArkFort Smith	11/29	*	25	1-3	0-2	0-1	0-3	3	2	7	0	0	2	2	
	at #23/20 Butler	12/5	*	19	1-2	1-1	0-0	0-1	1	4	0	1	1	0	3	
,	at #5/5 Purdue	12/9	*	17	3-5	0-1	3-5	1-2	3	1	2	0	0	0	9	
'	Toledo	12/12		19	2-5	0-1	1-1	1-2	3	2	2	0	0	1	5	
	Concordia (Wis.)	12/19		15	0-0	0-0	0-0	1-0	1	3	4	1	0	2	0	
	at IPFW `	12/22		20	1-2	0-1	0-0	0-2	2	4	1	0	0	1	2	
	at Akron	12/27		14	1-2	1-1	4-4	0-1	1	0	1	0	0	1	7	
	Milwaukee	12/31		26	4-5	2-3	0-0	1-1	2	3	2	2	1	2	10	
	Green Bay	1/2		14	0-4	0-3	0-0	0-0	0	2	2	0	0	0	0	
	at Detroit	1/8		26	2-6	1-3	0-0	0-2	2	2	4	0	0	2	5	
s	at Wright St.	1/10		26	1-6	1-4	0-0	0-3	3	2	3	6	0	0	3	
	Youngstown St.	1/14		7	0-2	0-1	0-0	0-0	0	1	0	0	1	0	0	
	Cleveland St.	1/16		8	0-0	0-0	0-2	0-1	1	0	2	0	0	0	0	
-	at UIC	1/21		8	0-2	0-2	0-1	0-0	0	0	1	0	0	0	0	
-	2009-2010		20-5	355	23-64	9-34	14-21	8-24	32	34	43	15	3	16	69	
	Pct./Per Game			17.8	.359	.265	.667		1.6		2.2				3.5	

Season Highs
11, vs. Troy (11/28/09)

1s 3, four times (M.R. 12/12/09)

Points

 Rebounds
 3, four times (M.R. 12/12/09)

 Assists
 7, vs. Ark.-Fort Smith (11/29/09)

 FG Made
 4, Milwaukee (12/31/09)

 3Pt Made
 3, vs. Troy (11/28/09)

 FT Made
 4, at Akron (12/27/09)

Career Highs

 Points
 11, vs. Troy (11/28/09)

 Rebounds
 3, four times (M.R. 12/12/09)

 Assists
 7, vs. Ark.-Fort Smith (11/29/09)

 FG Made
 4, Milwaukee (12/31/09)

 3Pt Made
 3, vs. Troy (11/28/09)

 FT Made
 4, at Akron (12/27/09)



#32 BRANDON WOOD

Guard * Jr./So. * 6'2" Kokomo, Ind./Kokomo [Highland C.C./Southern III.]

- Transfer has started 19 of 20 games this year
- Leads Horizon League and team with 18.8 points/game, which is good for 43rd nationally
- Scored in double figures 18 times and surpassed 20 points on nine occasions
- Has paced Valpo in the scoring column in 12 games
- Scored 20 points while also matching career best with six assists and grabbing six rebounds 1/14 in win over YSU
- Set a new Crusader D-I record with 39 points 11/27 at Georgia Southern, going 13-of-18 from the floor and 10-of-12 from the foul line
- Posted 30 points, including six 3-pointers, 11/15 at #6/4 North Carolina
- Ranks third in league in 3-point percentage (.438) and tenth in field goal percentage (.473)

ì														0.1	-
ı	Opponent	Date	GS		FG-FGA	3FG-FGA			REB	PF	Α	ТО	Blk	Stl	Pts
ı	at Ball St.	11/13		30	9-23	3-6	4-4	4-1	5	3	2	3	0	1	25
ı	at #6/4 UNC	11/15		34	12-19	6-10	0-1	0-1	1	4	0	2	1	2	30
ı	IU-South Bend	11/19		23	4-10	0-3	4-6	1-2	3	1	0	2	0	0	12
ı	at #2/2 MSU	11/22	*	31	7-18	1-6	9-10	0-2	2	1	0	3	0	2	24
ı	at Ga. Southern	11/27	*	36	13-18	3-7	10-12	1-8	9	0	3	4	0	3	39
ı	vs. Troy	11/28	*	29	6-14	4-9	3-4	2-2	4	2	0	1	0	0	19
ı	vs. ArkFort Smith	11/29	*	34	5-8	0-2	2-4	1-6	7	2	3	1	0	2	12
ı	at #23/20 Butler	12/5	*	27	2-6	1-3	2-2	0-1	1	5	2	3	0	0	7
ı	at #5/5 Purdue	12/9		32	6-14	3-4	6-6	2-7	9	2	1	4	1	0	21
ı	Toledo	12/12	*	28	5-10	1-3	2-4	0-5	5	2	6	3	0	1	13
ı	Concordia (Wis.)	12/19	*	27	8-13	1-3	4-5	1-5	6	0	6	4	0	0	21
ı	at IPFW	12/22	*	31	9-16	4-7	1-4	2-4	6	3	1	3	0	1	23
ı	at Akron	12/27	*	33	7-17	3-8	1-2	1-4	5	2	0	3	0	1	18
ı	Milwaukee	12/31	*	37	6-15	4-7	6-6	0-5	5	0	2	3	0	2	22
ı	Green Bay	1/2	*	36	6-14	2-3	4-4	0-8	8	3	1	4	0	2	18
ı	at Detroit	1/8	*	27	6-10	1-1	0-1	0-2	2	5	3	6	0	2	13
ı	at Wright St.	1/10	*	34	2-8	0-0	2-2	1-4	5	1	5	1	0	0	6
ı	Youngstown St.	1/14	*	35	6-13	2-4	6-6	2-4	6	3	6	4	0	0	20
ı	Cleveland St.	1/16	*	34	6-12	2-5	3-4	0-4	4	1	2	0	0	0	17
ı	at UIC	1/21	*	32	5-17	1-5	5-6	0-2	2	1	0	2	0	1	16
ı															
ı	2009-2010		20-19	630	130-275	42-96	74-93	18-77	95	41	43	56	2	20	376
ı	Pct./Per Game			31.5	.473	.438	.796		4.8		2.2				18.8
п															

Season Highs

 Points
 39, at Georgia Southern (11/27/09)

 Rebounds
 9, twice (M.R. 12/9/09)

 Assists
 6, three times (M.R. 1/14/10)

 FG Made
 13, at Georgia Southern (11/27/09)

 FT Made
 6, at North Carolina (11/15/09)

 FT Made
 10, at Georgia Southern (11/27/09)

Career Highs (at Valpo)

 Points
 39, at Georgia Southern (11/27/09)

 Rebounds
 9, twice (M.R. 12/9/09)

 Assists
 6, three times (M.R. 1/14/10)

 FG Made
 13, at Georgia Southern (11/27/09)

 FT Made
 10, at Georgia Southern (11/27/09)

 FT Made
 10, at Georgia Southern (11/27/09)



Valparaiso at Loyola Saturday, January 23, 2010 - 3 p.m.

> Men's Baskethall Contact: Aaron Leavitt Aaron.Leavitt@valpo.edu 219.464.6953 (phone) * 219.464.5762 (fax) 1009 Union Street * Valparaiso, IN * 46383 www.valpoathletics.com



#45 **RYAN BROEKHOFF**

Guard * Freshman * 6'6" Frankston, Victoria, Australia/ **Australian Institute of Sport**

- Has played in all 20 games this season, starting six times
- Has scored in double figures three times this year
- Set a new season-high last time out at UIC with nine rebounds in 17 minutes off the bench
- Put together best all-around game of season 1/16 in win over CSU, going for 13 points, eight rebounds, three assists and three blocked shots
- Connected on four trifectas en route to career-high 17 points and eight rebounds against Concordia 12/19
- Scored 14 points, including three triples, at Georgia Southern 11/27
- Handed out four assists without a turnover 12/22 at IPFW

							ii inpoinisio								
Ī	Opponent	Date	GS		FG-FGA	3FG-FGA			REB	PF	Α	то	Blk	Stl	Pts
	at Ball St.	11/13		9	1-4	1-3	0-0	0-0	0	1	0	0	1	1	3
	at #6/4 UNC	11/15		11	2-2	1-1	2-2	0-1	1	0	1	1	0	1	7
	IU-South Bend	11/19	*	12	0-1	0-1	0-0	0-2	2	0	2	2	0	0	0
	at #2/2 MSU	11/22		16	1-4	1-4	0-0	0-1	1	1	1	0	0	1	3
	at Ga. Southern	11/27	*	25	5-7	3-5	1-2	1-4	5	2	2	0	0	0	14
	vs. Troy	11/28	*	13	1-4	0-1	0-0	2-0	2	1	1	0	0	0	2
	vs. ArkFort Smith	11/29	*	6	1-5	0-1	0-0	1-0	1	0	1	0	0	0	2
	at #23/20 Butler	12/5	*	14	1-3	0-1	0-0	1-1	2	4	0	1	0	1	2
	at #5/5 Purdue	12/9	*	10	2-5	1-4	0-0	1-1	2	1	0	1	0	0	5
	Toledo	12/12		8	3-4	3-4	0-0	0-2	2	2	0	1	0	0	9
	Concordia (Wis.)	12/19		17	6-12	4-7	1-2	3-5	8	2	1	1	1	0	17
	at IPFW	12/22		20	1-3	0-2	5-6	1-1	2	1	4	0	1	2	7
	at Akron	12/27		17	2-3	1-1	0-0	1-0	1	1	1	1	0	0	5
	Milwaukee	12/31		7	1-2	1-1	0-0	0-0	0	0	0	1	1	1	3
	Green Bay	1/2		9	0-3	0-3	0-0	0-3	3	1	0	0	0	0	0
	at Detroit	1/8		6	0-1	0-1	0-0	1-1	2	1	0	0	0	0	0
	at Wright St.	1/10		15	2-4	1-3	0-0	1-1	2	0	1	0	0	0	5
	Youngstown St.	1/14		15	1-2	1-2	0-0	2-3	5	1	1	1	0	0	3
	Cleveland St.	1/16		23	6-8	1-3	0-0	2-6	8	2	3	4	3	1	13
	at UIC	1/21		17	0-4	0-3	4-4	4-5	9	2	0	1	0	1	4
	2009-2010		20-6	270	36-81	19-51	13-16	21-37	58	23	19	15	7	9	104
	Pct./Per Game			13.5	.444	.373	.813		2.9		1.0				5.2

	Season Highs
Points	17, Concordia (12/19/09
Rebounds	9, at UIC (1/21/10
Assists	4, at IPFW (12/22/09
FG Made	6, twice (M.R. 1/16/10
3Pt Made	4, Concordia (12/19/09
FT Made	5, at IPFW (12/22/09

	Career Highs
Points	17, Concordia (12/19/09)
Rebounds	9, at UIC (1/21/10)
Assists	4, at IPFW (12/22/09)
FG Made	6, twice (M.R. 1/16/10)
3Pt Made	4, Concordia (12/19/09)
FT Made	5, at IPFW (12/22/09)

#42



#33 **CHRIS HALVORSEN**

Forward * Freshman * 6'8" St. Paul, Minn./ **Henry Sibley**

- Has appeared in eight games this year for the Crusaders
- Connected on both shot attempts for four points against Toledo 12/12
- Has registered a pair of rebounds on three occasions, most recently in win over Concordia 12/19

Points

- Handed out two assists twice this year



MILOS MILOSEVIC

Forward * Sophomore * 6'7" Bar, Montenegro/Oakmont (Calif.) H.S. [Yuba College]

- Has seen action in 11 games during first year in Crusader uniform
- Connected on only shot attempt in three minutes last time out at Detroit
- Broken into the scoring column five times, including four points 11/28 vs. Troy in a career-high 13 minutes
- Also pulled down three rebounds against the Trojans
- Registered a pair of assists in win over IU-South Bend 11/19

	Season Highs
Points	4, Toledo (12/12
Rebounds	2, three times (M.R. 12/19
Assists	2. twice (M.R. 12/19

FG Made

3Pt Made

FT Made

1, three times (M.R. 12/27/09)

2. Toledo (12/12/09)

Career Highs 4, Toledo (12/12/09) Rebounds 2, three times (M.R. 12/19/09)

2, twice (M.R. 12/19/09) Assists FG Made 2, Toledo (12/12/09) 3Pt Made FT Made


1, three times (M.R. 12/27/09) FT Made 1, at Georgia Southern (11/27/09

Season Highs

Points Rebounds 3, vs. Troy (11/28/09) 2, IUSB (11/19/09 Assists FG Made 2, vs. Troy (11/28/09) 3Pt Made

Career Highs (at Valpo)

4, vs. Troy (11/28/09) 3, vs. Troy (11/28/09) Points Rebounds 2, IUSB (11/19/09) Assists FG Made 2, vs. Troy (11/28/09 3Pt Made FT Made 1, at Georgia Southern (11/27/09)



Valparaiso at Loyola Saturday, January 23, 2010 - 3 p.m.

> Men's Baskethall Contact: Aaron Leavitt Aaron.Leavitt@valpo.edu 219.464.6953 (phone) * 219.464.5762 (fax) 1009 Union Street * Valparaiso, IN * 46383 www.valpoathletics.com



#3 **HRVOJE VUCIC**

Center * Freshman * 7'1" Split, Croatia/ **Faust Vrancic**

- Has not played in a game this season in anticipation of using year as a redshirt season.
- Played basketball in Croatia for Cibona Zagreb, playing for squad in Nike International Junior Tournament each of the last two years
- Averaged 7.8 points and 4.0 rebounds per game in the 2008 tournament, including a 21-point, eightrebound effort in win over Eldo Caserta



#11 **NICK SHELTON**

Guard * Sophomore * 5'11" Frankenmuth, Mich./ **Frankenmuth**

- Walk-on has made seven appearances this year for Valpo
- Scored first career field goal at #2/2 Michigan State 11/22
- Handed out first career assist in win over Toledo
- Came up with an offensive rebound and a steal 12/19 against Concordia



#15 **ERIK BUGGS**

Guard * Sophomore * 5'10" Memphis, Tenn./ Mitchell

- Appeared in six of season's first seven games, making one start, before announcing intention to sit out remainder of season in anticipation of applying for Medical Hardship Waiver due to injury
- Started win over Arkansas-Fort Smith 11/29, registering three points, three rebounds and three as-
- Handed out season-best four assists vs. Troy 11/
- Scored season-high five points against IU-South Bend 11/19

Season Highs 2, at Michigan St. (11/22/09) Points Rebounds 1, Concordia (12/19/09 Assists 1, Toledo (12/12/09 FG Made 1, at Michigan St. (11/22/09 3Pt Made FT Made

Career Highs 2, twice (M.R. 11/22/09) Points

Rebounds 1, six times (M.R. 12/19/09) 1, Toledo (12/12/09 Assists FG Made 1, at Michigan St. (11/22/09 3Pt Made FT Made 2, Detroit (1/8/09

Season Highs 5, IUSB (11/19/09) Points 3, vs. Ark.-Fort Smith (11/29/09) Rebounds

4, vs. Troy (11/28/09) 1, three times (M.R. 11/29/09) Assists FG Made 1, vs. Ark.-Fort Smith (11/29/09 3Pt Made 3, IUSB (11/19/09) FT Made

Career Highs

Points 16, vs. San Diego (11/21/08) 7, Milwaukee (1/22/09) 8, at UCF (12/22/08) Rebounds Assists FG Made 6, three times (M.R. 1/22/09 3, vs. San Diego (11/21/08 4, UCF (11/18/08 3Pt Made FT Made

2009-2010 Valparaiso Men's Basketball Valparaiso Combined Team Statistics (as of Jan 22, 2010) All games

RECORD:	OVERALL	HOME	AWAY	NEUTRAL
ALL GAMES	9-11	6-1	2-9	1-1
CONFERENCE	4-4	3-1	1-3	0-0
NON-CONFERENCE	5-7	3-0	1-6	1-1

					Total		3-Poir	nt	F-Thro	W	- 1	Rebou	nds									
##	Player	gp-gs	min	avg	fg-fga	fg%	3fg-fga	3fg%	ft-fta	ft%	off	def	tot	avg	pf	dq	а	to	blk	stl	pts	avg
32	WOOD, Brandon	20-19	630	31.5	130-275	.473	42-96	.438	74-93	.796	18	77	95	4.8	41	2	43	56	2	20	376	18.8
04	JOHNSON, Cory	20-20	588	29.4	112-198	.566	8-15	.533	76-114	.667	51	79	130	6.5	50	2	25	52	15	25	308	15.4
10	McPHERSON, Brando	20-14	535	26.8	73-162	.451	33-77	.429	41-49	.837	6	29	35	1.8	54	1	49	37	2	15	220	11.0
14	LITTLE, Howard	20-12	460	23.0	47-103	.456	6-30	.200	22-40	.550	34	46	80	4.0	49	3	33	25	4	28	122	6.1
01	ROGERS, Michael	20-10	400	20.0	42-99	.424	20-49	.408	12-18	.667	20	29	49	2.5	28	0	17	28	4	12	116	5.8
45	BROEKHOFF, Ryan	20-6	270	13.5	36-81	.444	19-51	.373	13-16	.813	21	37	58	2.9	23	0	19	15	7	9	104	5.2
23	KENNEY, Matt	20-5	355	17.8	23-64	.359	9-34	.265	14-21	.667	8	24	32	1.6	34	0	43	15	3	16	69	3.5
20	KURTH, Tommy	19-12	388	20.4	11-35	.314	8-27	.296	8-15	.533	2	34	36	1.9	29	0	33	20	1	17	38	2.0
15	BUGGS, Erik	6-1	80	13.3	3-5	.600	1-3	.333	3-4	.750	0	7	7	1.2	15	2	13	10	0	4	10	1.7
05	WITT, Cameron	18-1	168	9.3	12-37	.324	0-1	.000	0-1	.000	7	20	27	1.5	44	2	9	17	3	1	24	1.3
42	MILOSEVIC, Milos	11-0	73	6.6	6-14	.429	0-1	.000	1-2	.500	2	9	11	1.0	15	0	3	4	1	1	13	1.2
33	HALVORSEN, Chris	9-0	40	4.4	3-4	.750	0-0	.000	3-7	.429	1	5	6	0.7	4	0	5	4	0	1	9	1.0
11	SHELTON, Nick	7-0	13	1.9	1-1	1.000	0-0	.000	0-1	.000	1	0	1	0.1	0	0	1	3	0	1	2	0.3
	Team										32	35	67		1			5				
	Total	20	4000		499-1078	.463	146-384	.380	267-381	.701	203	431	634	31.7	387	12	293	291	42	150	1411	70.6
	Opponents	20	4000		491-1080	.455	132-371	.356	326-481	.678	234	431	665	33.2	343	-	269	284	75	140	1442	72.1

TEAM STATISTICS	VALPO	OPP
SCORING	1411	1442
Points per game	70.6	72.1
Scoring margin	-1.5	-
FIELD GOALS-ATT	499-1078	491-1080
Field goal pct	.463	.455
3 POINT FG-ATT	146-384	132-371
3-point FG pct	.380	.356
3-pt FG made per game	7.3	6.6
FREE THROWS-ATT	267-381	326-481
Free throw pct	.701	.678
F-Throws made per game	13.4	16.3
REBOUNDS	634	665
Rebounds per game	31.7	33.2
Rebounding margin	-1.5	-
ASSISTS	293	269
Assists per game	14.7	13.5
TURNOVERS	291	284
Turnovers per game	14.6	14.2
Turnover margin	-0.3	-
Assist/turnover ratio	1.0	0.9
STEALS	150	140
Steals per game	7.5	7.0
BLOCKS	42	75
Blocks per game	2.1	3.8
ATTENDANCE	18185	73856
Home games-Avg/Game	7-2598	11-6609
Neutral site-Avg/Game	-	2-581

Score by Periods	1st	2nd	Totals
Valparaiso	678	733	1411
Opponents	662	780	1442

	Date	Opponent		Score	Att.
	11/13/09	at Ball State	L	78-88	4175
	11/15/09	at #6/4 North Carolina	L	77-88	17020
	11/19/09	IU-SOUTH BEND	W	78-56	2468
!	11/22/09	at #2/2 Michigan State	L	60-90	14759
!	11/27/09	at Georgia Southern	W	97-89	1587
!	11/28/09	vs Troy	L	64-80	598
!	11/29/09	vs Arkansas-Fort Smith	W	86-74	564
*	12/05/09	at #23/20 Butler	L	67-84	6125
	12/09/09	at #5/5 Purdue	L	62-86	14034
	12/12/09	TOLEDO	W	81-49	3278
	12/19/09	CONCORDIA (WIS.)	W	83-57	2423
	12/22/09	at IPFW	L	72-75	1891
	12/27/09	at Akron	L	57-77	2825
*	12/31/09	MILWAUKEE	W	55-54	2388
*	01/02/10	GREEN BAY	L	58-64	2762
*	01/08/10	at Detroit	L	67-77	2277
*	01/10/10	at Wright State	L	57-59	4526
*	01/14/10	YOUNGSTOWN STATE	W	70-66	2489
*	01/16/10	CLEVELAND STATE	W	78-71	2377
*	01/21/10	at UIC	W	64-58	3475

^{! =} Legends Classic (Host sites/Statesboro, Ga.) * = Conference game

2009-2010 Valparaiso Men's Basketball Valparaiso Combined Team Statistics (as of Jan 22, 2010) Conference games

RECORD:	OVERALL	HOME	AWAY	NEUTRAL
ALL GAMES	4-4	3-1	1-3	0-0
CONFERENCE	4-4	3-1	1-3	0-0
NON-CONFERENCE	0-0	0-0	0-0	0-0

					Total		3-Poi	nt	F-Thro	W		Rebou	ınds									
##	Player	gp-gs	min	avg	fg-fga	fg%	3fg-fga	3fg%	ft-fta	ft%	off	def	tot	avg	pf	dq	а	to	blk	stl	pts	avg
32	WOOD, Brandon	8-8	262	32.8	39-95	.411	13-28	.464	28-31	.903	3	30	33	4.1	19	2	21	23	0	7	119	14.9
04	JOHNSON, Cory	8-8	252	31.5	38-70	.543	8-11	.727	34-46	.739	16	36	52	6.5	22	1	11	24	6	7	118	14.8
10	McPHERSON, Brando	8-5	209	26.1	29-61	.475	8-22	.364	12-15	.800	4	8	12	1.5	19	0	18	15	1	9	78	9.8
14	LITTLE, Howard	8-3	175	21.9	23-41	.561	1-10	.100	13-23	.565	16	13	29	3.6	17	1	14	8	1	10	60	7.5
01	ROGERS, Michael	8-7	211	26.4	21-50	.420	11-22	.500	3-6	.500	10	12	22	2.8	14	0	6	14	3	3	56	7.0
45	BROEKHOFF, Ryan	8-1	106	13.3	11-27	.407	4-17	.235	4-4	1.000	11	20	31	3.9	11	0	5	8	4	4	30	3.8
20	KURTH, Tommy	8-7	186	23.3	6-17	.353	4-12	.333	6-9	.667	1	16	17	2.1	12	0	16	11	0	4	22	2.8
23	KENNEY, Matt	8-1	134	16.8	8-27	.296	5-17	.294	0-3	.000	1	8	9	1.1	14	0	14	9	3	4	21	2.6
05	WITT, Cameron	6-0	52	8.7	5-11	.455	0-0	.000	0-1	.000	5	8	13	2.2	8	0	0	4	1	0	10	1.7
42	MILOSEVIC, Milos	2-0	11	5.5	1-3	.333	0-0	.000	0-0	.000	1	1	2	1.0	2	0	0	2	0	0	2	1.0
33	HALVORSEN, Chris	1-0	2	2.0	0-0	.000	0-0	.000	0-0	.000	0	0	0	0.0	0	0	0	0	0	1	0	0.0
	Team										13	16	29					1				
	Total	8	1600		181-402	.450	54-139	.388	100-138	.725	81	168	249	31.1	138	4	105	119	19	49	516	64.5
	Opponents	8	1600		179-420	.426	54-170	.318	121-174	.695	100	157	257	32.1	127		96	104	30	60	533	66.6

TEAM STATISTICS	VALPO	OPP
SCORING	516	533
Points per game	64.5	66.6
Scoring margin	-2.1	-
FIELD GOALS-ATT	181-402	179-420
Field goal pct	.450	.426
3 POINT FG-ATT	54-139	54-170
3-point FG pct	.388	.318
3-pt FG made per game	6.8	6.8
FREE THROWS-ATT	100-138	121-174
Free throw pct	.725	.695
F-Throws made per game	12.5	15.1
REBOUNDS	249	257
Rebounds per game	31.1	32.1
Rebounding margin	-1.0	-
ASSISTS	105	96
Assists per game	13.1	12.0
TURNOVERS	119	104
Turnovers per game	14.9	13.0
Turnover margin	-1.9	-
Assist/turnover ratio	0.9	0.9
STEALS	49	60
Steals per game	6.1	7.5
BLOCKS	19	30
Blocks per game	2.4	3.8
ATTENDANCE	10016	16403
Home games-Avg/Game	4-2504	4-4101
Neutral site-Avg/Game	-	0-0

Score by Periods	1st	2nd	Totals
Valparaiso	266	250	516
Opponents	226	307	533

	Date	Opponent		Score	Att.
*	12/05/09	at #23/20 Butler	L	67-84	6125
*	12/31/09	MILWAUKEE	W	55-54	2388
*	01/02/10	GREEN BAY	L	58-64	2762
*	01/08/10	at Detroit	L	67-77	2277
*	01/10/10	at Wright State	L	57-59	4526
*	01/14/10	YOUNGSTOWN STATE	W	70-66	2489
*	01/16/10	CLEVELAND STATE	W	78-71	2377
*	01/21/10	at UIC	W	64-58	3475

^{! =} Legends Classic (Host sites/Statesboro, Ga.)
* = Conference game

Official Basketball Box Score -- Game Totals -- Final Statistics Valparaiso vs UIC 01/21/10 7:00 p.m. at UIC Pavilion (Chicago, IL)

Valparaiso 64 • 9-11, 4-4

			Total	3-Ptr		Rel	boun	ds							
##	Player		FG-FGA	FG-FGA	FT-FTA	Off	Def	Tot	PF	TP	Α	TO	Blk	Stl	Min
4	JOHNSON, Cory	f	2-5	0-1	5-6	6	6	12	2	9	4	6	1	1	32
1	ROGERS, Michael	g	4-7	2-3	1-2	1	3	4	2	11	0	0	0	1	23
10	McPHERSON, Brandon	g	3-6	0-2	4-6	2	3	5	1	10	2	1	0	2	29
20	KURTH, Tommy	g	0-4	0-2	0-0	1	0	1	1	0	1	3	0	0	24
32	WOOD, Brandon	g	5-17	1-5	5-6	0	2	2	1	16	0	2	0	1	32
14	LITTLE, Howard		3-7	1-3	7-9	3	1	4	3	14	2	1	0	3	26
23	KENNEY, Matt		0-2	0-2	0-1	0	0	0	0	0	1	0	0	0	8
45	BROEKHOFF, Ryan		0-4	0-3	4-4	4	5	9	2	4	0	1	0	1	17
5	WITT, Cameron		0-1	0-0	0-0	0	0	0	2	0	0	0	0	0	9
	Team					2	2	4							
	Totals		17-53	4-21	26-34	19	22	41	14	64	10	14	1	9	200

25.0% FG % 1st Half: 12-33 36.4% 2nd half: 5-20 Game: 17-53 32.1% 3FG % 1st Half: 3-16 18.8% 2nd half: 1-5 20.0% Game: 4-21 19.0% FT % 1st Half: 66.7% 2nd half: 20-25 Game: 26-34 6-9 80.0% 76.5% Deadball Rebounds 4

UIC 58 • 5-13, 1-7

		Total	3-Ptr		Re	boun	ds							
##	Player	FG-FGA	FG-FGA	FT-FTA	Off	Def	Tot	PF	TP	Α	ТО	Blk	Stl	Min
42	BIRTON, Brad	1-2	0-0	2-2	1	1	2	3	4	2	1	0	0	13
44	ROBBINS, K.C.	7-12	0-0	0-1	3	5	8	4	14	0	3	4	0	34
25	STEWART, Spencer	0-1	0-1	0-0	0	8	8	2	0	7	6	2	1	30
3	KREPS, Robo	1-6	1-4	6-10	2	1	3	3	9	0	1	0	1	35
31	BUCHANAN, Chris	4-8	2-6	1-2	2	0	2	2	11	0	1	1	1	28
14	GRAY, Corey	0-1	0-1	0-0	0	1	1	3	0	0	0	0	0	5
20	KELLEY, Anthony	0-0	0-0	0-0	0	0	0	0	0	0	0	0	0	1
22	HARRIS, Kris	0-2	0-2	0-0	0	0	0	2	0	0	1	0	0	3
23	NEELY, Zavion	2-9	0-1	1-2	1	2	3	2	5	3	1	0	0	19
33	BUTTELL, Jeremy	5-10	3-6	0-0	1	2	3	3	13	3	1	0	2	26
41	GREEN, Louis	1-2	0-0	0-0	1	0	1	1	2	0	0	0	0	6
	Team				1	1	2							
	Totals	21-53	6-21	10-17	12	21	33	25	58	15	15	7	5	200

FG % 1st Half: 10-24 41.7% 2nd half: 11-29 37.9% Game: 21-53 39.6% 3FG % 1st Half: 2-10 20.0% 2nd half: 4-11 36.4% Game: 6-21 28.6% FT % 1st Half: 4-6 66.7% 2nd half: 6-11 54.5% Game: 10-17 58.8% Deadball Rebounds 5

Officials: Rick Hartzell, Lamar Simpson, Frank Spencer

Technical fouls: Valparaiso-None. UIC-None.

Attendance: 3475

Score by periods	1st	2nd	Total
Valparaiso	33	31	64
UIC	26	32	58

In Off 2nd Fast **Points** Paint T/O Chance Break Bench VALPO 26 15 13 9 18 UIC 24 4 20 8 13

Last FG - VALPO 2nd-01:36, UIC 2nd-00:04. Largest lead - VALPO by 9 2nd-12:13, UIC by 2 1st-16:27. Score tied - 3 times. Lead changed - 8 times.

2009-2010 Valparaiso Men's Basketball Valparaiso Points-Rebounds-Assists (as of Jan 22, 2010) All games

				1	4	5	10	11	14	15
Opponent	Date	Score		ROGERS,MIC	JOHNSON,CO	WITT,CAMER	MCPHERSON,	SHELTON,NI	LITTLE,HOW	BUGGS,ERIK
at Ball State	11/13/09	78-88	L	6-2-1	21-9-0	0-1-1	11-3-6	DNP	10-3-0	0-0-1
at #6/4 North Carolina	11/15/09	77-88	L	0-1-2	7-5-4	0-1-4	20-2-0	DNP	2-4-0	0-0-0
IU-SOUTH BEND	11/19/09	78-56	W	4-6-0	16-12-1	0-0-0	25-1-2	0-0-0	11-4-2	5-2-3
at #2/2 Michigan State	11/22/09	60-90	L	4-4-1	16-2-1	0-0-0	9-2-3	2-0-0	2-6-3	DNP
at Georgia Southern	11/27/09	97-89	W	7-1-0	14-5-2	2-1-1	10-3-6	DNP	6-4-4	0-0-2
vs Troy	11/28/09	64-80	L	0-0-0	11-8-0	6-3-2	6-1-3	0-0-0	2-2-0	2-2-4
vs Arkansas-Fort Smith	11/29/09	86-74	W	9-1-1	26-9-2	2-0-0	18-2-4	DNP	10-5-3	3-3-3
at #23/20 Butler	12/05/09	67-84	L	12-2-2	17-5-2	DNP	6-2-3	DNP	14-2-3	DNP
at #5/5 Purdue	12/09/09	62-86	L	7-2-1	11-4-2	0-2-0	4-0-1	0-0-0	1-3-0	DNP
TOLEDO	12/12/09	81-49	W	9-3-1	15-9-1	2-2-1	15-1-3	0-0-1	5-3-0	DNP
CONCORDIA (WIS.)	12/19/09	83-57	W	11-5-3	20-5-1	2-2-0	8-5-1	0-1-0	2-6-5	DNP
at IPFW	12/22/09	72-75	L	2-1-0	22-8-0	0-1-0	8-1-2	DNP	5-7-0	DNP
at Akron	12/27/09	57-77	L	1-1-1	11-2-0	0-1-0	8-2-0	0-0-0	6-4-2	DNP
MILWAUKEE	12/31/09	55-54	W	8-2-1	5-5-0	2-5-0	3-0-3	DNP	2-4-0	DNP
GREEN BAY	01/02/10	58-64	L	3-1-1	14-3-0	4-4-0	7-1-4	DNP	10-5-1	DNP
at Detroit	01/08/10	67-77	L	5-3-1	31-5-2	DNP	2-0-1	DNP	6-7-2	DNP
at Wright State	01/10/10	57-59	L	12-1-0	17-9-1	0-1-0	7-1-1	DNP	2-3-1	DNP
YOUNGSTOWN STATE	01/14/10	70-66	W	4-6-0	10-6-2	2-1-0	22-3-2	DNP	6-1-0	DNP
CLEVELAND STATE	01/16/10	78-71	W	1-3-1	15-7-0	2-2-0	21-0-2	DNP	6-3-5	DNP
at UIC	01/21/10	64-58	W	11-4-0	9-12-4	0-0-0	10-5-2	DNP	14-4-2	DNP

				20	23	32	33	42	45
Opponent	Date	Score		KURTH,TOMM	KENNEY,MAT	WOOD,BRAND	HALVORSEN,	MILOSEVIC,	BROEKHOFF,
at Ball State	11/13/09	78-88	L	0-1-5	2-2-2	25-5-2	0-0-0	DNP	3-0-0
at #6/4 North Carolina	11/15/09	77-88	L	3-0-0	8-3-3	30-1-0	DNP	0-0-0	7-1-1
IU-SOUTH BEND	11/19/09	78-56	W	3-1-0	0-2-1	12-3-0	2-0-0	0-1-2	0-2-2
at #2/2 Michigan State	11/22/09	60-90	L	0-1-1	0-2-2	24-2-0	0-2-0	0-1-0	3-1-1
at Georgia Southern	11/27/09	97-89	W	0-0-0	2-1-2	39-9-3	DNP	3-2-1	14-5-2
vs Troy	11/28/09	64-80	L	0-2-2	11-0-2	19-4-0	1-0-2	4-3-0	2-2-1
vs Arkansas-Fort Smith	11/29/09	86-74	W	DNP	2-3-7	12-7-3	DNP	2-1-0	2-1-1
at #23/20 Butler	12/05/09	67-84	L	6-1-2	3-1-0	7-1-2	0-0-0	0-2-0	2-2-0
at #5/5 Purdue	12/09/09	62-86	L	3-0-2	9-3-2	21-9-1	1-2-0	0-0-0	5-2-0
TOLEDO	12/12/09	81-49	W	4-4-2	5-3-2	13-5-6	4-0-1	0-1-0	9-2-0
CONCORDIA (WIS.)	12/19/09	83-57	W	0-3-4	0-1-4	21-6-6	0-2-2	2-0-0	17-8-1
at IPFW	12/22/09	72-75	L	3-6-1	2-2-1	23-6-1	DNP	DNP	7-2-4
at Akron	12/27/09	57-77	L	0-1-0	7-1-1	18-5-0	1-0-0	DNP	5-1-1
MILWAUKEE	12/31/09	55-54	W	0-2-2	10-2-2	22-5-2	DNP	DNP	3-0-0
GREEN BAY	01/02/10	58-64	L	2-1-1	0-0-2	18-8-1	DNP	DNP	0-3-0
at Detroit	01/08/10	67-77	L	3-4-1	5-2-4	13-2-3	DNP	2-0-0	0-2-0
at Wright State	01/10/10	57-59	L	5-2-3	3-3-3	6-5-5	DNP	DNP	5-2-1
YOUNGSTOWN STATE	01/14/10	70-66	W	3-3-1	0-0-0	20-6-6	DNP	DNP	3-5-1
CLEVELAND STATE	01/16/10	78-71	W	3-3-5	0-1-2	17-4-2	DNP	DNP	13-8-3
at UIC	01/21/10	64-58	W	0-1-1	0-0-1	16-2-0	DNP	DNP	4-9-0